

# Sensing. To manage power. M4M Network analyzers.

Enabling accurate energy efficiency evaluations and perfectly fitting the ABB solution for monitoring, optimization and control of electrical system.  $\oplus$ 

- -50% Time for integration in the ABB turnkey solution
- -40% Time for installation and commissioning
- Digital turnkey solution for monitoring, optimization and control
- Improve reactivity and reduce uncoordinated maintenance

ABB's M4M is the new fullyconnected, state-of-the-art range of network analyzers, guaranteeing complete power quality analysis and accurate energy efficiency monitoring of all the energy assets: industrial and commercial buildings, facilities, data centers.

### Table of contents

<b>002</b> -003	Give Your Buildings a New Dimension
<b>004</b> -005	M4M Network Analyzers
<b>006</b> -007	Full Connectivity
<b>008</b> -009	Simple and intuitive
<b>010</b> -011	Energy efficiency
<b>012</b> -013	Real-time supervision
014	Explore the new ranges
015	Comparing the two versions
<b>016</b> -017	Connectivity tools
<b>018</b> -019	Applications

### **Give Your Buildings a New Dimension** Scalable architecture managed as a single system

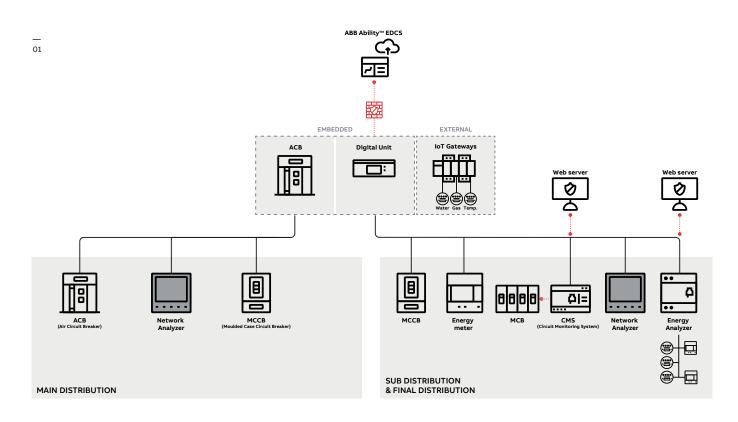
The "Give your buildings a new dimension" program highlights the further evolution in ABB's digitalization of its low-voltage distribution technologies, setting new benchmarks for control and savings of small- and medium-sized commercial and industrial buildings.

01 M4M is natively and fully connected to ABB Ability™ Electrical Distribution Control System Today's smarter buildings, which interconnect digital energy monitoring and control devices, have attained levels of efficiency that were never possible before the emergence of the Internet of Things (IoTs) and scalable technology.

ABB Ability<sup>™</sup> has expanded its digital portfolio of low-voltage devices with intelligent

components connected to a common architecture that, together, promote the ability to 'Give Your Buildings a New Dimension' (GYBND).

Connected devices make field data available for analysis, enabling energy and operating cost savings of as much as 30 percent.





### **M4M Network Analyzers** Discover the benefits

M4M as a stand-alone network analyzer guarantees all power monitoring needs in the energy distribution system: from high-accuracy energy efficiency monitoring of electrical parameters to complete power quality analysis through advanced KPIs. Thanks to its connectivity capabilities, M4M can get leverage on the integration in ABB scalable energy and asset management solutions to monitor, optimize and control the complete electrical system.



-50% Time for integration in the ABB turnkey solution

#### **Full connectivity**

Thanks to its Ability<sup>™</sup> and Bluetooth integration, M4M benefits from the scalability of the ABB energy and asset management solution: from stand-alone visualization and commissioning via HMI or EPiC mobile APP and desktop software, to monitoring, optimization and control of the complete electrical system via ABB Ability<sup>™</sup> Electrical Distribution Control System.



-40% Time for installation and commissioning

#### Simple and Intuitive

M4M makes configuration and operations simple and fast, from easy installation and wiring thanks to compact dimensions, all-removable terminals and Rogowski coils, to intuitive use and data access thanks to touchscreen color display, mobile APP and desktop software.



Digital turnkey solution for monitoring, optimization and control

#### **Energy Efficiency**

ABB's M4M range of network analyzers gathers data from the electrical system and provides a complete power quality analysis and highaccuracy energy monitoring of electrical parameters and advanced power quality KPIs, enabling easy data aggregation and straightforward benchmark analyses through the ABB Ability™ EDCS cloud-computing platform.



### Improve reactivity and reduce uncoordinated maintenance

#### **Real-time supervision**

M4M netwoyk analyzers make information easy to access from any area of the system, providing a comprehensive range of accurate data and interactive notifications that enhance reactivity to the events on the electrical system and improving of operations allows to avoid overloads, outages and uncoordinated maintenance.

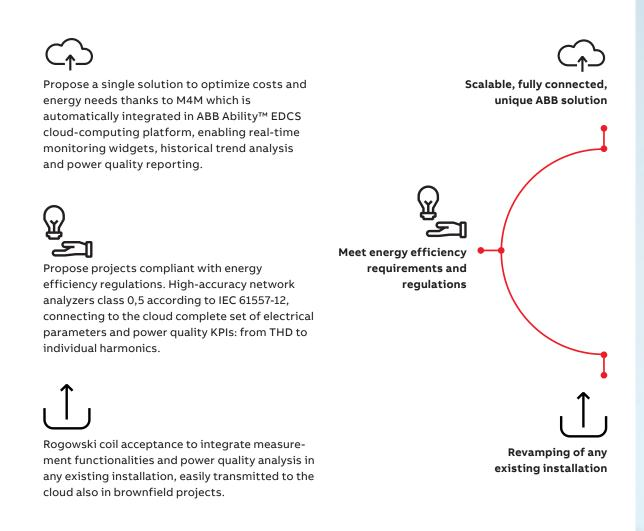


### Full Connectivity Cloud-based power monitoring

Connectivity-based solutions increase awareness of resources and process behaviors: asset management can then be optimized through the control and monitoring of operations and costs.

M4M network analyzers ranges allow full connectivity and easy integration of submetering and power quality monitoring features, thanks to a complete set of communication protocols, matching highaccuracy standard requirements. M4M exploits the scalability of the ABB solution, from stand-alone visualization and commissioning via HMI or EPiC mobile APP and desktop software, to monitoring, optimization and control of the complete electrical system via ABB Ability<sup>TM</sup>.

At ABB we leverage internet of things' devices to drive digital transformation of buildings, by providing a scalable portfolio for energy and asset management.



Complete integration in the ABB's scalable solutions for energy and asset management, to protect assets and optimize costs and energy needs

> Full connectivity...

...for integration with ABB Ability™ system

### **Simple and intuitive** Setting up a new benchmark

Thanks to its great user experience design, every user can become familiar with and competent in using the device at the very first contact.

M4M network analyzers reduce installation and commissioning time by up to 40%, thanks to easier configuration and simpler operations.

Easy installation and wiring are ensured by compact dimensions, all-removable terminals and Rogowski coils, while touchscreen color display and mobile APP integration increase the intuitiveness of use. M4M network analyzers represent the new benchmark in terms of easiness of use and intuitiveness, throughout the whole device lifecycle.



Smart commissioning both locally and remotely, via mobile App and desktop software thanks to Bluetooth and embedded communication protocols, allowing to copy-paste the configuration of several devices and to simply integrate products in the system.



Touchscreen color graphic display and easy-to access App-structured menu make network analyzers' configuration and operation simple and quick, with interactive pop-ups and complete notifications.



All-removable terminals with vertical disposition allow fast installation and wiring of the compact 57mm-wide M4M, suitable for installation in any panel. Rogowski coils enable faster CT cabling with zero downtime.



Intuitive menu structure



Fast installation and wiring

Easy to configure and integrate

Smart commissioning and intuitive visualization and data access, making configuration and operations simple and fast.

...to make it work

Just a few touches...

### **Energy efficiency** Power from data

Buildings are responsible for 36% of global final energy consumption and nearly 40% of total direct and indirect CO2 emissions, as reported by International Energy Agency.

Building owners and engineers need to re-design electrical network of their facilities and buildings in order to considerably reduce unnecessary energy use and achieve better efficiency. M4M can easily be integrated in the ABB Ability™ EDCS cloud-computing platform, providing a unique, turnkey solution for monitoring, optimization and control of the electrical system, from protection to measurement, from field measurements to services.

M4M network analyzers provide a complete set of measurements and KPIs needed to set up a high-quality and effective energy management strategy.



Get a turnkey solution with ABB Ability<sup>™</sup> EDCS which enables effective remote access to data collected from electrical distribution system, now including power metering data from M4M, for easy data aggregation and straightforward benchmark analysis



Monitor, optimize and contro



Increase efficiency by avoiding penalties from utility thanks to the high reliability of measurement, compliant with main IEC accuracy standars. Datalogging of 1-year historical data, including max demand, load profiles and energy consumption trends.



Reduce time needed to understand data, from stand-alone product to the complete system. Intuitive interfaces allow quick access to energy efficiency data and smart analyses, from the color graphic HMI and EPiC software for standalone device visualization, to system-view with ABB Ability<sup>™</sup> EDCS dashboards.





Reduce energy wastage

Complete set of high-accuracy data, improving the energy efficiency of the electrical system and troubleshooting power quality problems

Improve energy efficiency...

> ...thanks to power monitoring

### **Real-time supervision** Taking informed actions

From 5 to 20% of production inefficiency is caused by downtime. A research conducted by <u>Aberdeen</u> reported the cost per hour of an unplanned downtime can cost up to \$8,600.

M4M allow you to improve rectivity to any event on the electrical system in order to avoid overloads, outages and uncoordinated maintenance. Collected data and user-defined alarms can flow into a remote system via embedded communication protocols (Modbus RTU, Modbus TCP/IP, Profibus DP-VO, BACnet/IP), making them easy to access from any area of the system.

M4M network analyzers support facility managers and building owners to keep under control the electrical system performances.



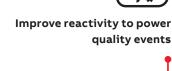
Alarms can be linked with user-defined logics to a complete set of power quality KPIs, acting on the system via embedded programmable I/O. Measurement of neutral line and calculation of ground current to avoid overloads and outages.



Remote and quick access to measured parameters, notifications and user-defined alarms from any area of the system through a smartphone, a tablet or a PC thanks to Bluetooth and embedded communication protocols, making maintenance faster.



Remote FW upgrade of M4M can be easily done via EPiC software without any impact on operations, guaranteeing to have the most updated and the most secure device, at any time.



Remote and quick access to data



Have the most updated and secure product Enhanced reactivity to the events on the electrical system, improving operations and allowing faster maintenance, at any time

> Real-time supervision...

...to improve operations

### **Explore the new ranges**

M4M network analyzers are available in two different versions which ensure all power monitoring needs, from basic to more complete power quality analysis.



EQUIPPED WITH GRAPHIC COLOR DISPLAY AND 5 PUSHBUTTONS KEYBOARD, M4M 20 RANGE ALLOWS COMPLETE MONITORING AND BASIC POWER QUALITY ANALYSIS.



EQUIPPED WITH TOUCHSCREEN COLOR DISPLAY, M4M 30 RANGE ALLOWS COMPLETE POWER QUALITY ANALYSIS AND ENERGY EFFICIENCY EVALUATIONS.

#### Graphic color display

M4M 20 and M4M 30 are equipped with a graphic color display and common app-based menu for an intuitive visualization.

#### **Bluetooth-enabled**

All M4M network analyzers are equipped with Bluetooth module for smart commissioning via mobile app.

#### **Full communication**

A complete set of embedded communication protocols, including Modbus RTU, Modbus TCP/IP, Profibus DP-V0 and BACnet/IP

#### Input/Output

Control on the system thanks to I/O options including digital outputs, programmable I/O or programmable analogue outputs.

#### Datalogger

Data logging features are available, from complete notification logs to flash memory and RTC for 1-year data logging of trends.

#### **Rogowoski version**

M4M Rogowski versions are compatible with ABB's R4M Rogowski coils for easy retrofit in existing installations.







03

#### 01 M4M Homepage

02 Trending graphs of load profiles

03 R4M Rogowski coils

14

## Comparing the two versions





M4M 20

M4M 30

Real-time			
TRMS current	•	•	
TRMS voltage	•	•	
Frequency	•	•	
Active, Reactive and Apparent Power	•	•	
Power Factor	•	•	
Operating timer, countdown timer	•	•	
Energy			
Active, Reactive and Apparent Energy	•	•	
4 quadrants Energy (Import/Export)	•	•	
Tariffs	/	•	
Power Quality			
THD (I, VLN, VLL)	•	•	
Individual Harmonics	/	40th	
Unbalances (I, VLN, VLL)	/	•	
Neutral current	Calculated	Measured	
Phasors (I, VLN)	/	•	
Waveforms (I, VLN, VLL)	/	•	
Data recording and logs			
Single alarms	25	25	
Warnings, alarms and errors logs	•	•	
Complex alarms with logics	/	4	
Demand values (average)	Basic	Advanced	
Min/Max Demand values	Basic	Advanced	
Energy Trending logs	/	•	
RTC	/	•	
нмі	Graphic color	Graphic color touchscreen	
Graphs visualization	Basic	Advanced	
Notifications	•	•	
Homepage and favourite page	•	•	
Password protection	•	•	
Connectivity			
Automatic integration in ABB Ability™ EDCS	•	•	
Bluetooth Low Energy	•	•	
Communication Protocols	Modbus RTU, Modbus TCP/ IP, Profibus DP-V0, BACnet/IP	Modbus RTU, Modbus TCP/ IP, Profibus DP-V0, BACnet/IP	
RJ45 Daisy Chain (Ethernet version)	/	•	

### **Connectivity tools** ABB Ability™ Electrical Distribution Control System

Automatically integrated and recognized in the ABB Ability<sup>™</sup> EDCS cloud-computing platform, M4M is part of the ABB solution for monitoring, optimization, and control of the electrical system.

ABB Ability<sup>™</sup> Electrical Distribution Control System (EDCS) is the cloud-computing platform designed to monitor, optimize, predict and control the electrical system.

M4M meters are automatically integrated and recognized in the ABB Ability<sup>™</sup>cloud: its data and functionalities are leveraged by the system to enhance operations and performances.

The cloud-computing platform collects data from protection and measuring devices within the electrical

system, making it available anytime anywhere. The user can supervise the electrical system and allocate costs but also implement an effective power management strategy to achieve energy savings.

ABB Ability<sup>™</sup> EDCS also provides access on a multi-site level, simultaneously monitoring and comparing the performance of different facilities, as well as collecting and exporting data for historical trend analysis with on-demand queries or scheduled automatic reports.



01



Period P Q S   Desites 000 1.850.0xm 1.850.0xm 1.850.0xm   Desites 002 1.850.0xm 1.850.0xm 1.850.0xm   Madd 0.05xW 0.05xW 0.05xW			
Jamica 000 1.850,0 km 1.850,0 km 1.850,0 km   Jamica 002 1.850,0 km 1.850,0 km 1.850,0 km   Jalig CarsHub 1.850,0 km 1.860,0 km 1.850,0 km			
leelar 002 LB40,0mm 1,840,0mm 1,840,0mm 1,840,0mm	Р	Q	s
Répéans Hub Likikó, bran Likikó, bran Likikó, bran			
M4M 0,0 kW 0,0 kVAR 0,0 kVA			
	0,0 kW	0,0 kvar	0,0 kVA
	0,0 kW	0,0 kvar	0,0 kVA
			LB00,0107 LB00,01097 LB00,0107 LB00,01097 LB00,0107 LB00,01097

— 01 Widgets can be added and removed in the dashboard at any time, according to user's preferences.

02 Overview of parameters from different devices, like M4M, can be displayed as graphs and exported at any time for further analysis.

### **Connectivity tools** EPiC commissioning tool

From commissioning to stand-alone device visualization, Electrification Products intuitive Configurator (EPiC) is the unique ABB tool for supporting the user in the management of M4M network analyzers throughout the whole product lifecycle.

EPiC is ABB's unique commissioning tool for complete configuration and quick visualization of stand-alone devices.

All system parameters of different devices, including M4M, can be rapidly set and configured thanks to the easy and intuitive navigation pages of the software.

EPiC also provides to the customers a complete tool for compelling device visualization on a dashboard. Every parameter can be visualized as instantaneous or historical value, with intuitive graphs that allow the user to quick analyze the measurement data. Through EPiC software it is also possible to export and import the configuration from a M4M device to another.

Early notifications about unusual system status is ensured thanks to alarms and logs sent out over communications to EPiC, facilitating the identification and analysis of issues on the system.

EPiC is available both as desktop software (via Modbus RTU, Modbus TCP, Bluetooth) and mobile APP (via Bluetooth). M4M, thanks to embedded communication protocols and Bluetooth, is automatically integrate in EPiC tool.

01 EPiC desktop software for stand-alone visualization, full commissioning and remote FW update of M4M network

02 EPiC mobile APP software for quick visualization and smart commissioning of M4M network analyzers via Bluetooth

ABB Exp Connect 303470	Scan devices				Ŷ
≡	CONNECT WITH	I YOUR DEVICES		FOUND DEVICES	
Pa Scan	Connect your d channel.	evice by selecting one of the below comm	nunication		
	\$	тыр	BGAN		
		Serial port Confisce	BGAN		
	۲	Bluetooth Sonface	BGAN	to device realize	
	(%)	Ethomet Sochaus	6GAN		
	/88 Ability <sup>m</sup> E	lectrical Distribution Control Bystem			
	1	Activate ABB Ability** EDCS Activate data flow from your plant to ADB Ability** Bectrical Distribution Cantrol System	ACTIVATE		

)2		
	EPiC	٢
Connec	ct	
**	Connect a device	>
*	BLE informations	>
Service	S	
Ē	Configuration files	>

### **Applications** Ensuring power monitoring in your building

M4M network analyzers enable complete power quality analysis and accurate energy efficiency monitoring of all the energy assets: industrial and commercial buildings, facilities, data centers.

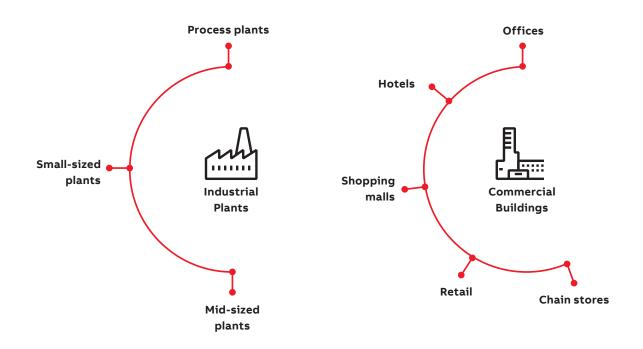
M4M range represents the perfect choice for submetering inside sub-distribution boards and power quality monitoring in main distribution boards and power centers.

In **industrial plants**, power network monitoring and control carried out by M4M allows to avoid outages, equipment damage, failures and interruption of any critical operation.


Furthermore, the improvement of the energy performance made possible by M4M reduces greenhouse gas emissions and operational energy costs for the facility.

Inside commercial buildings, M4M network analyzers support towards an efficient and rational use of energy, also ensuring accurate sub-billing of different individual departments or tenants. Moreover, avoiding fees and penalties from the utility is made easy thanks to demand power monitoring.

In data centers, M4M allows to fully monitor power quality and power reliability, and easily detect in which part of the data center harmonics are created. This allows to prevent damages to installed equipment and avoid any operational impact.

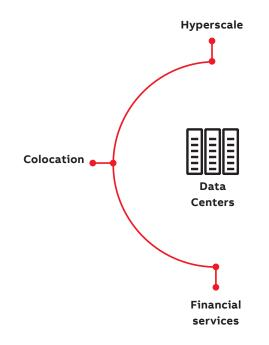






\_\_\_ 03





19

#### Additional information

We reserve the right to make technical changes or modify the contents of this document without prior notice. With regard to purchase orders, the agreed particulars shall prevail. ABB AG does not accept any responsibility whatsoever for potential errors or possible lack of information in this document.

We reserve all rights in this document and in the subject matter and illustrations contained therein. Any reproduction, disclosure to third parties or utilization of its contents – in whole or in parts – is forbidden without prior written consent of ABB.







new.abb.com/low-voltage

