Industrial Radio Frequency Identification (RFID)

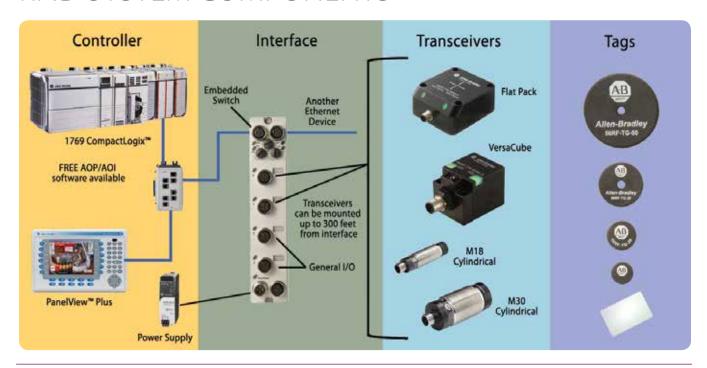
High-Frequency 13.56 MHz ICODE RFID with EtherNet/IP Interface







RFID SYSTEM COMPONENTS



Interface Block

Receives data from the transceiver and transmits the data to the PLC.

- E/IP embedded switch with DLR
- ISO 15693 / ISO 18000-3 M1
- Read/write ICODE tags SLI, SL2
- Compatible with all 56RF transceivers
- Local I/O



Tags

Memory storage devices that can be read and written to.



- Multiple physical and memory sizes available
- Passive tags (no battery)
- 64 to 2K Bytes tags





Transceivers

Gather tag data and send it to E/IP interface.

- Up to 300 ft. between transceiver and interface
- Read/write ICODE tags SLI, SL2, SLI-L, SLI-S
- Read/write up to 4 tags within the transceiver field



Handheld Interface

Accessory to manually read/write tags.

- Microsoft® Windows® CE 5.0
- Transfer data with wireless, Bluetooth®, CompactFlash, USB, or RS-232
- IP65 rated protects against dust and rain
- Color display with touch screen
- Compatible with all Allen-Bradley® ICODE RFID tags





Industrial Radio Frequency Identification (RFID) systems are a rugged and reliable way to track and document products as they move through the manufacturing process. Unlike the bar code systems used for similar, less demanding applications, industrial RFID systems are designed to withstand harsh environments. Plus, reusable read/write tags allow for flexibility in information and application. ISO 15693 ICODE is an open standard for high-frequency 13.56 MHz RFID. ICODE Tags are lower cost and available from multiple manufacturers in many different styles, physical sizes and memory sizes to fit most applications.

Benefits of RFID

- Production efficiency... detailed tracking available of who, when, where and what was done to build products
- Preprogrammed batches... tags identify which recipe to load automatically, reducing errors
- Data storage...tags can retain data that can be modified by the control system
- Great in harsh environments...unlike bar codes, tags can handle rugged environments
- Tags are reusable... write over them and alter information (data retention for 10 years and 100,000 write cycles)
- Faster processing of products...read/write up to 4 tags within transceiver field
- Tag does not need to be seen... can be read inside cases, boxes, or other containers

APPLICATIONS

Automotive



Tags identify door color, type and storage location.

Packaging



Track product through production process.

AGV



Tags embedded in the floor to guide unmanned vehicle through building.

Pharmaceutical



Track drugs via tray through process for traceability, accuracy and warranty.

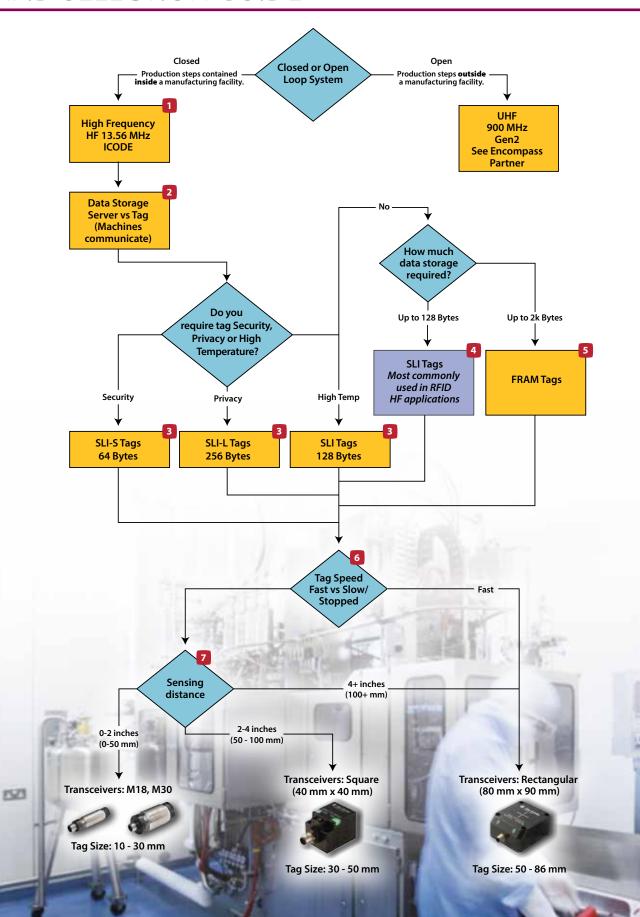
Learn more... Watch this and other application videos at: ab.com/sensors-switches/rfid

Manufacturing Application – Each tool, person, and machine has an RFID tag for validation and usage count.

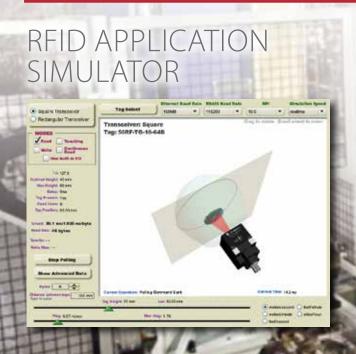


- Inventory control by tagging each tool
- Validate user checking out tool
- Validate tool with machine
- Read/write tool usage count
- Schedule tool maintenance during downtime
- Total tool usage count stored on tool RFID tag

HIGH-FREQUENCY 13.56 MHz ICODE RFID SELECTION GUIDE



- High Frequency RFID products are typically used in industrial applications to follow a product through the manufacturing process. The transceiver to tag range is typically less than 8 inches (200 mm). ICODE technology is advantageous because the tags are available from numerous suppliers in an infinite number of physical packages.
- An application can track the process via the tag either by storing the data directly on the tag or linking the UID (unique identifier) to data in a server. In high-speed applications (> 1.5m/s), it is recommended to read only the UID into the PLC. If the tags are used on multiple machines that do not communicate with each other, then the data is usually stored on the tag. By storing all the data on the tag, the data will be saved through power cycle events on the machine as well.
- There are several specialty tags available within our portfolio:
 - Security
 - Privacy protection
 - Extreme temperatures
- 4 Allen Bradley offers label tags, smart cards, disc tags, and square tags, as well as tags for specialty applications such as high impact and mounting on metal. SLI tags are most commonly used in high-frequency industrial RFID applications.
- These high-memory tags are ideal for applications where the tags move throughout the facility on machines that are not communicating with each other.
- This section helps determine the recommended transceiver for your application. If you have a high-speed application, it is best to choose the largest transceiver which will provide the largest antenna range. This will provide the longest time the tag is in the field for read/write functions. This will also help when tag misalignment occurs. If your tag will be stopped when all read/write functions occur and tag misalignment is not an issue, smaller transceivers can be used.
- The larger the transceiver, the larger the antenna field. This typically also correlates to the physical size of the tag. For a larger transceiver, a larger tag is recommended. Conversely, a small transceiver warrants a physically smaller tag.



The RFID application simulator will:

- Help design and validate the optimal system for a given application
- Illustrate the size of the transceiver read/write field
- Provide the maximum speed a tag can pass through the field to exchange the data required to and from the tag

This FREE tool can be found in or on the RFID Website:





HIGH-FREQUENCY 13.56 MHz ICODE RFID SOLUTIONS

EtherNet/IP Interface Blocks RFID Ports Inputs Outputs **Catalog Number** 1 1 1 56RF-IN-IPS12 2 1 1 56RF-IN-IPD22 2 56RF-IN-IPD22A 2

Transceivers							
	Dimensions (mm)	Recommended Sensing Distance (mm)*	Max. Sensing Distance (mm)**	Catalog Number			
	Rectangular 80 x 90	100	168	56RF-TR-8090			
	Square 40 x 40	50	85	56RF-TR-4040			
	Cylindrical M30	35	60	56RF-TR-M30			
	Cylindrical M18	18	30	56RF-TR-M18			

^{*}Note: Optimum distance for most common applications. Range reference for a 50 mm diameter tag.
** For reference only, during ideal conditions with a 50 mm tag.

Handheld Interface			
	Description	Catalog Number	
	RFID Handheld Interface, 52-Key Directional Pad	57RF-HH-56A	
	RFID Handheld Interface, 45-Key Pad	57RF-HH-56B	

Handheld Accessories			
Description	Catalog Number		
Domestic single-position charging cradle with cable, USB cable, stylus	57RF-HH-56US1		
Domestic wall mount power supply, serial cable, USB cable, stylus	57RF-HH-56US2		
International power supply kit, serial cable, USB cable, stylus	57RF-HH-56IN		
Battery pack, Rechargeable	57RF-HH-56BAT		
Serial cable, 15 ft, RS-232	57RF-HH-56CA		
64 MB CompactFlash card	1784-CF64		
128 MB CompactFlash card	1784-CF128		

Outline	Туре	Memory Size	Dimensions (mm)	Catalog Number
Disc				
			8	56RF-TG-8
		128 Bytes	10	56RF-TG-10
AB	611		16	56RF-TG-16
	SLI		20	56RF-TG-20
Allen-Bradley			30	56RF-TG-30
5689-TG-98			50	56RF-TG-50
	SLI-L	64 Bytes	16	56RF-TG-16-64B
	SLI-S	256 Bytes	10	56RF-TG-10-256B
	Resistant (Extreme Dural	oility)		
•	SLI	128 Bytes	35	56RF-TG-35HIR
Disc – Mount on Me	etal			
	SLI	120 D. +	20	56RF-TG-20MOM
		128 Bytes	50	56RF-TG-50MOM
	FRAM	2K Bytes	50	56RF-TG-50-2KBMON
Disc – FRAM			1 20	F C D E T C 20 21/D
	FRAM	21/ D. +	20	56RF-TG-20-2KB
	FRAIVI	2K Bytes	30	56RF-TG-30-2KB
Label (Adhesive Ba	cking)		50	56RF-TG-50-2KB
Euser (Harrestve Bar			54 x 86	56RF-TG-5486
the same of the sa	SLI	128 Bytes	50 x 50	56RF-TG-5050
Smart Card				
	SLI	128 Bytes	54 x 86	56RF-TG-5486SC
Square-High Temp	perature (240°C Max)			
•	SLI	128 Bytes	50 x 50	56RF-TG-50HT

	Accessories					
		Connector Type	Number of Pins	Shield	Wire Size (AWG)	Catalog Number
	DC Micro (M12) Pa	atchcords				
ľ		Female Straight to Male Straight	4.5:	Chialala	22	889D-F5FCDM-J◆
		Female Straight to Male Right Angle				889D-F5FCDE-J◆
		Female Right Angle to Male Straight	4-Pin	Shielded	22	889D-R5FCDM-J◆
	6	Female Right Angle to Male Right Angle				889D-R5FCDE-J◆
	DC Micro (M12) Cordsets					
Transceiver	100	Female Straight	- 4-Pin	Shielded	22	889D-F5FC-J
Sce		Female Right Angle				889D-R5FC-J*
Tal		Male Straight	4-PIN	Shleided		889D-M5FC-J*
. [Male Right Angle				889D-E5FC-J*
	M12 Terminal Cha	mbers				
	_	Female Straight				871A-TS5-D1
		Female Right Angle	1	-	18-22	871A-TR5-D1
		Male Straight	4-Pin			871A-TS5-DM1
		Male Right Angle	1			871A-TR5-DM1

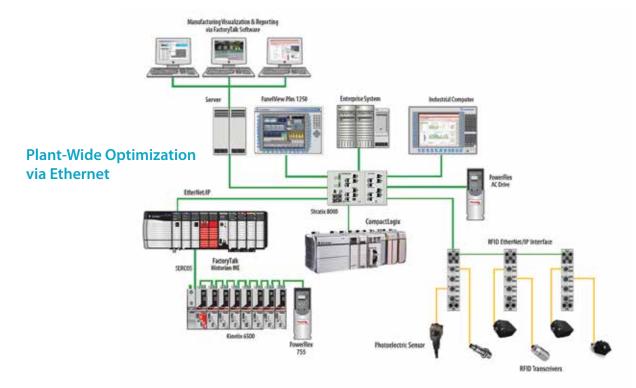
	Female Straight to Male Straight	4-Pin		22	889D-F4ACDM-◆
	Female Straight to Male Right Angle		Unshielded		889D-F4ACDE-◆
	Female Right Angle to Male Straight				889D-R4ACDM-◆
	Female Right Angle to Male Right Angle				889D-R4ACDE-◆
DC Micro (M12)	Cordsets				
	Female Straight	4-Pin		22	889D-F4AC-
	Female Right Angle		Unshielded		889D-R4AC-*
	Male Straight				889D-M4AC-*
	Male Right Angle				889D-E4AC-*
M12 Terminal Ch	nambers				
0-	Female Straight				889D-R4ACDE-◆ 889D-F4AC-∻ 889D-R4AC-∻ 889D-M4AC-∻ 889D-E4AC-∻ 871A-TS4-D 871A-TS4-D 871A-TS4-DM
20	Female Right Angle	4-Pin		22	871A-TR4-D
Carlo	Male Straight	4-PIN	8	22	871A-TS4-DM
	Male Right Angle				871A-TR4-DM

E/IP		M12 D Code Patchcords					
	_	100	Male Straight to Male Straight	4-Pin	Unshielded	24	1585D-M4TBDM- *
	Э		Male Straight to Male Right Angle				1585D-M4TBDE- *
			Male Right Angle to Male Right Angle				1585D-E4TBDE- *

- ◆ Available in 0.3, 1, 2, 5, or 10 meter lengths
- Available in 2, 5, or 10 meter lengths
- Available in 0.3, 0.6, 1, 2, 5, 10, 15, and increments of 5 meters up to 75 meters Note: See catalog pages for details.

ETHERNET CONNECTIVITY

Rockwell Automation® offers a complete portfolio of network media to help connect your Ethernet enabled components with ease. From switches and controllers to I/O and drives, Allen-Bradley Ethernet connectivity products provide a dependable solution for any application.





Rockwell Automation offers a breadth of quality Allen-Bradley components to fit your specific needs. In order to assist you with your component selection, we offer a variety of configuration and selection tools.

Local Distributor

 Call 1.800.223.3354 to contact your local Distributor today. http://www.rockwellautomation.com/distributor/

RFID Website

- Check out our website at http://ab.rockwellautomation.com/
 Sensors-Switches/RFID to learn how our Industrial Radio
 Frequency Identification (RFID) products can help you. There is a Transceiver/Tag Selection Guide to assist you with your order
- With our online catalog, you can perform product searches, download pages in pdf format, receive helpful installation tips and so much more.

Product Selection Toolbox – Integrated Architecture™ Builder and ProposalWorks™

- Our powerful range of product selection and system configuration tools assist you in choosing and applying our products.
 Go to http://www.rockwellautomation.com/en/e-tools/
- Configure and generate bills of material for NetLinx-based networks with Integrated Architecture Builder
- Easy-to-use ProposalWorks interface makes it a snap to determine the exact Allen-Bradley® products and services you need and current list pricing
- Software automatically selects the appropriate informational documents, photos, etc.

Allen-Bradley, CompactLogix, FactoryTalk, Integrated Architecture, Kinetix, PanelView, PowerFlex, ProposalWorks, Rockwell Automation, and Stratix are trademarks of Rockwell Automation, Inc. All other trademarks and registered trademarks are property of their respective companies.

www.rockwellautomation.com

Power, Control and Information Solutions Headquarters

Americas: Rockwell Automation, 1201 South Second Street, Milwaukee, WI 53204-2496 USA, Tel: (1) 414.382.2000, Fax: (1) 414.382.4444 Europe/Middle East/Africa: Rockwell Automation NV, Pegasus Park, De Kleetlaan 12a, 1831 Diegem, Belgium, Tel: (32) 2 663 0600, Fax: (32) 2 663 0640 Asia Pacific: Rockwell Automation, Level 14, Core F, Cyberport 3, 100 Cyberport Road, Hong Kong, Tel: (852) 2887 4788, Fax: (852) 2508 1846